FORD **COMMERCIAL RANGE**

TRANSIT - TRANSIT CUSTOM (VAN) - TOURNEO CUSTOM (BUS)





TRANSIT CUSTOM **VAN**



 $\frac{2}{2}$

SMART FEATURES

EXTERIOR FEATURES

- Door mirrors with blind spot eliminator and integrated side indicator
- Daytime running lights
- · Remote central door locking
- · Passenger side sliding load door
- · Halogen headlights with courtesy delay
- Front and rear mudflaps
- Multi-piece rear bumper
- 15" steel wheels with half caps

INTERIOR FEATURES

- 8-way adjustable driver's seat with armrest
- Two 2-litre bottle holders
- · Glovebox capable of A4 file storage
- Two 12-volt power points
- Dual front passenger seat with lift-up cushion and underseat storage
- Loadspace compartment lights
- Stowage box over instrument cluster with 12-volt power point





AMBIENTE

SPORT

EXTERIOR FEATURES

- Sport styling kit includes front lower bumper skirt with unique fog light bezel, body colour side skirts, rear bumper skirt, sports style bonnet and rear door/liftgate stripes, side stripes with Transit branding, and front and rear wheel arch extensions with unique mudflaps
- 17" alloy wheels with bright/machined black finish
- · Rear-view camera with Trailer Hitch Assist
- Tyre Pressure Monitoring System

INTERIOR FEATURES

- · Partial leather seat trim
- Dual front passenger's seat with fold out table
- · Lane-Keeping Alert with Driver Alert
- High series instrument cluster
- Cruise Control
- Heated Driver and Passenger seats

PARKING DISTANCE SENSORS

Front and rear parking distance sensors provide an audible warning to help you judge parking distances. (Standard on Sport Van)

INTEGRATED TIE-DOWN POINTS

Transit Custom Van features side-mounted DIN/ISO compliant cargo tie-down points. (Standard)

International model shown. Local specs may vary.









LOAD-THROUGH BULKHEAD

A flip-up panel in the bulkhead provides load-through access to the underseat storage area, allowing items such as pipes and ladders of up to 3-metres in length to be transported securely.

(3.4-metres in LWB)

SIDE CURTAIN AIRBAGS

Designed to provide additional protection to the driver and front seat passengers. (Standard on Sport Van, Optional on Ambiente)

LINE UP | OPTIONS | FEATURES

VAN SHORT WHEELBASE

Standard Roof **6.0**cu.m



VAN LONG WHEELBASE

Standard Roof **6.8**cu.m



Short Wheelbase:

Max. gross payload up to 1530kg Gross vehicle mass from 2600kg



Long Wheelbase:

Max. gross payload up to 1 447kg Gross vehicle mass from 3 000kg



TRANSIT CUSTOM PANEL VAN						
Vehicle	Vehicle Description	Manual	Automatic			
AMBIENTE	TRANSIT CUSTOM 2.2 AMBIENTE LWB	Х				
SPORT	TRANSIT CUSTOM 2.2 SPORT SWB	Х				

Short Wheelbase (SWB) Long Wheelbase (LWB)

FEATURES	AMBIENTE	SPORT
	LWB	SWB
Powertrain		
2.2L TDCi Duratorq	Х	Х
Power & Torque		
92kW & 350Nm	Х	
114kW & 385Nm		X
Wheels		
16" Steel - 215/65 R15	Х	
17" Alloy - 215/60 R17		X
Tyre Pressure Monitor System		X
Convenience		
Cruise Control		X
Park Distance Sensors – Front and Rear		X
Rear view camera with Mirror Display		X
Load Area Protection Kit including sealed easy clean load floor		X
Electric Windshield Defroster		X
Exterior Lighting		
Halogen headlamps	Х	X
Daytime running lamps	Х	X
Front fog lights		X
Styling		
Passenger's sliding side load door	Х	X
Standard cloth seats	Χ	
Partial leather seats		X
Sport Van Styling kit – Front lower bumper skirt with unique fog light bezel, body colour side skirts, rear bumper skirt , exhaust trim, front and rear wheel arch extensions		Х
Safety		
Driver Airbag	Х	Х
Passenger Airbag		X
Electronic Stability Programme (ESP)	Х	Х
OPTIONS		
Cruise Control	Х	
Dual Side Load Doors	Х	Х
Electric Windshield Defroster	Х	
Front fog lights	Х	
Load Area Protection Kit including sealed easy clean load floor	Х	
Manual Aircon	Х	Х
Passenger Airbag	Х	
Power point socket front & rear – 12V	Х	Х
Privacy Glass	Х	Х
Rear view camera with Mirror Display	Х	
Roof Rack	Х	
Trailer Tow Attachments with Trailer Sway Control	Х	X
Tyre Pressure Monitor System	X	

SMART DESIGN 90° 180°

UNRESTRICTED ACCESS

Transit Custom's rear cargo doors can be locked open at 90°, or openend fully to 180° for unrestricted access

A: 1778mm B: 1755mm C: 3 400mm



SWB 4 973mm

LWB 5 339mm

COLOURS & WHEELS



Frozen White (Solid)



Moondust Silver (Metallic*)



Diffused Silver (Metallic*)



Magnetic (Metallic*)



Blue Metallic (Metallic*)



Orange Glow (Metallic*)



Race Red (Solid)



Blazer Blue (Solid)

*Metallic body colours are options at extra cost.

Note: The images are used to illustrate body colours only, and may not reflect the vehicle described. Colours and trims reproduced within this brochure may vary from the actual colours, due to the limitations of the printing processes used.



6.5 x 15" Steel road wheels



7.5 x 17" Alloy Style (Available on Sport Van)

Ambiente wheels might vary depending on derivative, please refer to spec sheet for info.

TOURNEO CUSTOM **BUS**



SMART FEATURES

EXTERIOR FEATURES

- 16" Steel wheels
- · Dual side load door
- Daytime running lights
- Front fog lamps
- Front & rear parking aid

INTERIOR FEATURES

- · Heated driver & passenger seats
- · Leather-wrapped steering wheel
- 12V power points
- Bluetooth[®]
- Driver & passenger airbag
- Cruise control
- ISOFIX



AMBIENTE



SLIDING DOORS AND RUNNING BOARDS

Running boards fitted below the two sliding side doors make getting in and out even easier. while enhancing TOURNEO CUSTOM's luxurious style. (Standard)

INNOVATION STOWAGE SOLUTIONS

Functional storage options include cupholders and a stowage area concealed beneath a neat roller cover (only available with single front-passenger seat). Large front door pockets and a lockable globebox. (Standard)

ISOFIX CHILD-SEAT FIXING POINTS

For enhanced passenger safety, three ISOFIX child-seat attachment points are available on the centre and driver's side seats of the second row, and the centre seat of the third row.









REAR-VIEW CAMERA WITH TRAILER HITCH ASSIST

Select reverse gear and the image form the rear-view camera displays automatically. Marker lines overlaid on the camera image indicate where the vehicle is heading.

LIMITED



EXTERIOR FEATURES

- Dual Side Load Doors
- Halogen headlamps
- Daytime running lamps
- Front fog lights
- Front fog lights with adaptive cornering wheels (Automatic Models only)
- 16" Alloy wheels
- Heated mirrors
- 17 " Alloys wheels (Automatic Models only)

INTERIOR FEATURES

- · Leather gearknob
- Lockable glovebox
- Rear seat recline
- Tyre Pressure Monitoring System (TPMS)
 (Automatic Models only)
- Driver & passenger airbag
- Cruise control
- ISOFIX

EXTERIOR FEATURES

- Roof racks (standard on manual, optional on automatic)
- Towbar (standard on manual, optional on automatic)
- 17 " alloys (Automatic Models only)
- Partial Leather seats (Manual models only)
- Privacy Glass

INTERIOR FEATURES

- Manual A/C
- Rear-view camera with mirror display
- Electrochromatic mirror
- Privacy glass
- SYNC®3 with Voice control and Bluetooth® (Automatic Models only)
- 8" touchscreen (Automatic Models only)
- Tyre Pressure Monitoring System (TPMS) (Automatic Models only)

LINE UP | OPTIONS | FEATURES

SHORT WHEELBASE

LONG WHEELBASE

8 seats (4 972mm)







SWB Bus - Available in Limited spec only.

TOURNEO CUSTOM BUS				
Vehicle	Vehicle Description	Manual	Automatic	
AMBIENTE	TOURNEO CUSTOM 2.2 AMBIENTE LWB	Х		
TREND	TOURNEO CUSTOM 2.2 TREND LWB	Х		
TREND	TOURNEO CUSTOM 2.0 TREND LWB		х	
LIMITED	TOURNEO CUSTOM 2.2 LIMITED SWB	Х		
LIIVII I ED	TOURNEO CUSTOM 2.0 LIMITED SWB		х	

Short Wheelbase (SWB) Long Wheelbase (LWB)

FEATURES	AMBIENTE	TDE	END	LIMITE	n.
FEATURES	SWB 2.2 MANUAL	LWB 2.2 MANUAL	LWB 2.0 AUTO	SWB 2.2 MANUAL	SWB 2.0 AUTO
Powertrain					
2.2L TDCi Duratorq	Х	Х		Х	
2.0L Diesel Engine			X		X
Power & Torque					
74kW & 310Nm	Х				
92kW & 350Nm		Х			
114kW & 385Nm				Х	
96kW & 385Nm			Х		
136kW & 415Nm					X
Wheels					
16" Steel - 215/65 R15	Х				
16" Alloy - 215/65 R16		Х		Х	
17" Alloy - 215/60 R17			Х		Х
Tyre Pressure Monitor System			Х		Х
Infotainment					
SYNC 3 Lite with 10 speakers; 6,5" screen			Х		
SYNC 3 with 10 speakers; 8" touch screen					Х
Convenience					
Cruise Control	Х	Х	Х	Х	Х
Manual Aircon				X	X
	V	V		X	
Park Distance Sensors – Front and Rear	X	Х			
Rear view camera with Mirror Display				X	
Trailer Tow Attachments with Trailer Sway Control				Χ	
Exterior Lighting					
Halogen headlamps	X	X	X	X	X
Front fog lights	X	X		X	
Front fog lights with adaptive cornering			X		X
Daytime running lamps	X	Χ	X	X	X
Styling					
Dual Side Load Doors	X	X	X	Х	X
Running Boards	X	Х	X	Х	X
Roof Rack				X	
Privacy Glass		Х	X	Х	X
Standard cloth seats	X	Х	X		X
Partial Leather seats				Х	
Number of Seats	8	8	8	8	8
Safety					
Driver Airbag	X	Х	Х	Х	X
Passenger Airbag	X	Х	X	Х	X
Curtain Airbags	X	Х	Х	Х	X
Side Airbags	X	X	X	X	Х
ISOFIX child seat – 3 attachments – Centre (2nd and 3rd	Х	X	Х	Х	Х
row) and drivers side (2nd row) seat					
Electronic Stability Programme (ESP)	X	Х	X	Х	X
OPTIONS					
16" Alloy - 215/65 R16	X				
Adaptive Cruise Control with Collision Mitigation			Х		Х
Blind Spot Detection System (BLIS); Lane-departure					
Warning (LDW) with Lane-keeping Aid (LKA)			X		X
High Intensity Discharge (HID) Lamps with static bending					
and LED Day Time Running Lights			X		X
Manual Aircon & Rear Seat Climate Control	Х	Х	Х		
Power point socket - 230V			X		Х
Privacy Glass	Х		,,		
-	^				
Honey view comore (Including Deals Dietages Concern Front					X
Rear view camera (Including Park Distance Sensors – Front			X		
and Rear)			X		^
and Rear) Roof Rack	X	X	X		٨
and Rear)		X	X		X
and Rear) Roof Rack		X			
and Rear) Roof Rack Roof Rack with Full Length Running Boards		X	X		

Ford reserves the right, subject to all applicable laws, to discontinue or change features and other specification either temporarily or permanently without incurring any liability to any prospective purchaser or purchasers.

SMART DESIGN



FLEXIBLE REAR SEATS WITH TILT FUNCTION

Each seatback can fold forward to create a flat workspace. The whole seat can fold forward again to take up minimal space. For more room, each seat can be removed. The flexibility of this new seating system can create over 30 different seating and loadspace configurations to suit any occasion.



AS FLEXIBLE AS YOU NEED IT TO BE

Whatever you're carrying, from passengers and luggage to unexpected loads, the Tourneo Custom is versatile enough to find space for them all. Use all seven or eight seats to accommodate occupants in luxurious comfort. Or fold, tumble or stow the second- and third-row seats in more than 30 different ways to create limousine-like space or to maximise the luggage area.

COLOURS & WHEELS







Moondust Silver (Metallic*)



Diffused Silver (Metallic*)



Magnetic (Metallic*)



Blue Metallic (Metallic*)



Orange Glow (Metallic*)



Race Red (Solid)



Blazer Blue (Solid)

*Metallic body colours are options at extra cost.

Note: The images are used to illustrate body colours only, and may not reflect the vehicle described. Colours and trims reproduced within this brochure may vary from the actual colours, due to the limitations of the printing processes used.



7.5 x 17" Alloy Style (Available on Sport Van)



6.5 x 16" Alloy Style A (Available on Trend Bus and Limited Bus)

Ambiente wheels might vary depending on derivative, please refer to spec sheet for info.

PANEL VAN & CHASSIS CAB



<u>19</u> —

SMART FEATURES

EXTERIOR FEATURES

- 16" Steel Wheels
- · Halogen head lights
- Follow-me-home lighting
- Rear door edge reflector strip
- Load compartment floor tie down hoops

INTERIOR FEATURES

- Easy-clean rubber floor covering in cab
- Driver's seat 4-way adjustable
- Rake- and reach-adjustable steering column
- Dual passenger seats with fold-out table and under seat stowage compartment
- Electronically-operated front windows
- · Remote central locking
- Full steel bulkhead








CHASSIS CAB

EXTERIOR FEATURES

- 16" Steel Wheels
- · Halogen head lights
- Follow-me-home lighting
- Optional Aluminium wide float

INTERIOR FEATURES

- Easy-clean rubber floor covering in cab
- Driver's seat 4-way adjustable
- Rake- and reach-adjustable steering column
- Dual passenger seats with lift-up seat stowage
- Electronically-operated windows
- · Remote central locking







CHASSIS DESIGN

Throughout the design process, Ford has worked closely with the body-building industry to ensure that all standard body types, and most specialist conversions, can be fitted with little or no modifification required.



SMART FEATURES

EVEN BETTER RIDE AND HANDLING

The Transit's renowned driving qualities have been fine-tuned with stiffer suspension mounting bushes and brackets, and a newly-designed anti-roll bar.



FOLD-OUT TABLE AND UNDERSEAT STOWAGE COMPARTMENT

The front dual passenger seat features a fold-out table, dual cup holders and an underseat stowage compartment large enough to hold a toolbox.





HEAVY-DUTY HEADBOARD

Substantial all-steel powder-coated headboard provides protection to the cab and its occupants. Strong construction allows ladders and heavy items to be secured with ease. Part of option float on TRANSIT Single Chassis Cab.



LARGE BODY DOOR MIRRORS

Standard-width door mirrors accommodate body sizes up to 2 170mm. Large blind-spot mirrors are incorporated for excellent visibility.

LOAD TIE-DOWNS

Pull-up load retention rings sit flush with the load platform when not in use.

LOADSPACE LIGHTING

New interior loadspace lights provide greater visibility when working inside the vehicle.

LINE UP | OPTIONS | FEATURES



OPTIMISED LOADSPACE AND PAYLOAD

The Transit delivers exceptional load capacity. You'll find up to 13.8m3 of cargo space to fill. The flat load floor and near vertical side walls help you make the most of all that space, with room to carry loads of up to 4 374mm in length and up to 2 070mm in height. Access to the load area is quick and easy too, thanks to a wide-opening sliding side door, full-height rear doors that can be opened to a full 270° (standard on Long Wheelbase and Extended Body) and a built-in rear bumper step.



TRANSIT PANEL VAN & CHASSIS CAB					
Vehicle	Vehicle Description	MWB	LWB-Extended (Jumbo)		
DANIEL WANT	TRANSIT 2.2 DIESEL PANEL VAN (330M)	Х			
PANEL VAN	TRANSIT 2.2 DIESEL PANEL VAN (470E)		Х		
CHASSIS CAB	TRANSIT 2.2 DIESEL CHASSIS CAB (330M)	Х			
CHASSIS CAB	TRANSIT 2.2 DIESEL CHASSIS CAB (470E)		X		

Medium Wheelbase (MWB) Long Wheelbase (LWB)

FEATURES	PANE	LVAN	CHASSIS CAB		
	MWB	LWB	MWB	LWB	
Powertrain					
2.2L TDCi Duratorq	Х	Х	Х	Х	
Power & Torque					
92kW & 350Nm	Х		Х		
114kW & 385Nm		Х		Х	
Transmission					
6-Spead Manual	Х	Х	Х	Х	
Wheels					
Front Wheel Drive	Х		Х		
Rear Wheel Drive		Х		Х	
16" Steel - 235/65R16	Х		Х		
16" Steel - 195/75R16C		Х		Х	
Convenience					
Heater – Recirculation	Х	Х	Х	Х	
Driver and Passenger sunvisor	Х	Х	Х	Х	
Tinted Glass	Х	Х	Х	Х	
Electrically-operated front windows with one-touch lowering on driver's side	Х	Х	Х	Х	
Rear view mirror	Х	Х	Х	Х	
Rear cargo doors: 180º opening	Х				
Rear cargo doors: 270º opening (Inc magnetic door retentioners)		Х			
2 x 12V Power connections	Х	Х	Х	Х	
Exterior Lighting					
Headlights – Projector-style halogen reflector lights (Quad Beam)	Х	Х	Х	Х	
Daytime running lamps	Х	Х			
Follow-me-home lighting	Х	Х	Х	Х	
Styling					
Passenger's sliding side load door	Х	Х			
Partial Floor Cover - Rubber Insulated Easy-Clean	Х	Х	Х	Х	
Standard cloth seats	Х	Х	Х	Х	
Roof mounted light	Х	Х		Х	
Rear door edge reflector strip	Х	Х			
Safety					
Driver Airbag	Х	Х	Х	Х	
Traction Control	Х	Х	Х	Х	
Electronic Stability Programme (ESP)	Х	Х	Х	Х	
Perimeter Anti-Theft Alarm	Х	Х	Х	Х	
Load Compartment					
Bulkhead – full width steel, fixed and unglazed	Х	Х			
Load compartment floor tie down hoops	10	12			
OPTIONS					
Comfort Pack - includes Front Manual Airconditioner & Front Passenger Airbag	Х	Х	Х	Х	
Rear view camera with Front & Rear Parking Distance sensors	Х	Х			
Standard Aluminium wide float			Х	Х	
Trailer Tow Attachments with Trailer Sway Control	X	X			
name of the control of the control	X				

Ford reserves the right, subject to all applicable laws, to discontinue or change features and other specification either temporarily or permanently without incurring any liability to any prospective purchaser or purchasers.

25

SMART DESIGN

VAN MEDIUM WHEELBASE

Europallet (1000mm load) Capacity: 4 Pallets

Medium Roof (H2) FWD

10.1/9.6_{m³}

VAN EXTRA LONG WHEELBASE

Europallet (1000mm load) Capacity: 5 Pallets

High Roof (H3)RWD

15.1_{m³}

Measured in cubic metres and with a full bulkhead fitted.

CHASSIS CAB MEDIUM WHEELBASE

Single rear wheel | FWD Max load length @ floor (with Bulkhead): 3 044mm

1325(kg) Gross Payload

Chassis frame length: 3 144mm

3300(kg) GVM

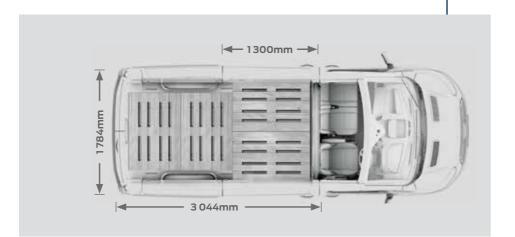
CHASSIS CAB EXTRA LONG WHEELBASE

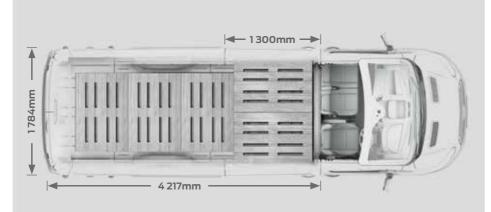
Dual rear wheel | RWD Max load length @ floor (with Bulkhead): 4 217mm

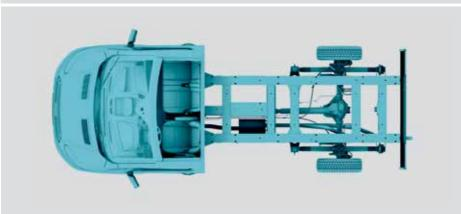
2 270 (kg) Gross Payload


Chassis frame length: 4 151mm

4700(kg) GVM









COLOURS & WHEELS



Blazer Blue (Solid)



Magnetic (Metallic*)



Deep Impact Blue (Metallic*)



Race Red (Solid)



Frozen White (Solid)



Moondust Silver (Metallic*)

*Metallic body colours are options at extra cost. Colours applicable to TRANSIT VAN, and TRANSIT SINGLE CHASSIS CAB.

Note: The images are used to illustrate body colours only, and may not reflect the vehicle described. Colours and trims reproduced within this brochure may vary from the actual colours, due to the limitations of the printing processes used.



Blazer Blue (Solid)



Magnetic (Metallic*)



Deep Impact Blue (Metallic*)



Race Red (Solid)



Frozen White (Solid)



Moondust Silver (Metallic*)



Ambiente 16" Steel wheel – 205/60 R16

Aftermarket styled wheel cover shown - South African specs will vary see specification sheets.



FORD PROTECT

Ford **PROTECT** offers a holistic suite of service, maintenance, warranty and roadside-assistance products aimed at keeping your new TRANSIT or TOURNEO in perfect working condition.











New Vehicle Limited Warranty – Every new Ford product comes with a 4-yr/120 000km New Vehicle Limited Warranty (NVLW).

Corrosion Warranty - Cover lasts for 5-yr/unlimited km.

Roadside Assistance – Cover lasts for 3-yr/unlimited km cover for mechanical, electrical, flat tyres, batteries, medical emergencies and towing, if needed, to the nearest Ford dealership.

Extended cover options are available

All **TRANSIT** and **TOURNEO** derivatives retailed on or after 01 November 2021 will not have a service plan included in the vehicle in line with the Competition Commission's Guidelines for the Automotive Aftermarket Industry. Service and maintenance plans can be purchased directly from the Finance and Insurance Manager at any Ford Authorised dealership. Please ensure you follow your service booklet for your service intervals. Service Plan covers all scheduled servicing except friction materials and wear items, i.e. brake pads and wiper blades.

Extended Warranty: An extended Mechanical Warranty may be purchased prior to the expiry of the 4-yr / 120 000km New Vehicle Limited Warranty (NVLW). Extension are available for up to 7 years or 200 000kms from the original warranty start date. **Extended Service Plan:** Extended Service plans are available for up to 8 years or 165 000kms from the original vehicle warranty start date.

Maintenance Plans: Ford Protect has a variety of maintenance plan options for up to 7 years or 150 000kms.

Extended Roadside Assistance: Available option for an additional 1 or 2 years Roadside Assistance.

*Consult a Ford Franchise Dealer or www.ford.co.za for more information regarding Ford PROTECT plans. Terms & Conditions apply.

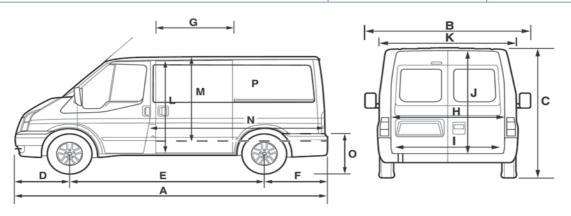
The declared fuel consumption and CO_2 emissions figures were achieved during technical laboratory testing in accordance with the legislated technical specifications (SANS 20101: 2006/ECE R101: 2005 as last amended) and validated and approved by the UK Vehicle Certification Authority (VCA). Fuel consumption and CO_2 emissions figures are used to compare different vehicle types under uniform conditions, and are not necessarily indicative of real-life driving conditions. Note that the actual fuel consumption and emissions levels will depend on many factors and are directly affected by the length of the journey; number of passengers and the amount of luggage carried; individual driving style; road conditions; weather conditions; vehicle age, mileage, condition and standard of maintenance; use of vehicle features such as air conditioning; and any modifications to the vehicle. Your fuel economy will vary based on these and other factors and, for these reasons, many drivers may not achieve the EU fuel economy figures in day-to-day driving, although the vehicle is technically capable of doing so.



TDANSIT CUSTOM (WAN)	VAN			
TRANSIT CUSTOM (VAN)	2.2 Ambiente LWB MP	2.2 Sport SWB HP		
NGINE				
уре	Duratorq TDCi 2.2	Duratorq TDCi 2.2		
ylinders	4 in line	4 in line		
isplacement (cm³)	2 198	2 198		
ower (kW @ rpm)	92 @ 3 500	114 @ 3 500		
orque (Nm @ rpm)	350 @ 1450	385 @ 1600		
ore and stroke (mm)	86 x 94.6	86 x 94.6		
uel injection	Common-rail direct fuel injection	Common-rail direct fuel injection		
uel requirement	Diesel	Diesel		
mart regenerative charging	-	Std		
mission level	Euro Stage IV	Euro Stage V		
RANSMISSION				
уре	6-speed manual	6-speed manual		
ERFORMANCE				
uel economy – NEDC L/100km (combined cycle)*	7.3	6.6		
O₂ emission – combined (g/km)*	192	174		
pp speed km/h	157	157		
TEERING				
ydraulic Power-Assisted Steering (HPAS)	Std	Std		
teering wheel adjustment – tilt and telescopic	Std	Std		
urning circle (kerb-to-kerb) (m)	12.8	12.2		
urning circle (wall-to-wall) (m)	13.4	12.65		
USPENSION				
ront suspension: independent MacPherson struts, variable-rate coil springs, stabiliser bar and gas-pressurised shock absorbers	Std	Std		
ear suspension: single leaf springs, gas-pressurised shock absorbers	Std	Std		
orque Vectoring Control (TVC)	Std	Std		
RAKES				
ront ventilated discs	308mm x 33mm	288mm x 33mm		
ear solid discs	308mm x 16mm	288mm x 16mm		
VHEELS AND TYRES				
	16" Steel –	17" Alloy –		
/heels	215/65 R16	215/60 R17		
yre Pressure Monitoring System	Opt	Std		
pare wheel	Std	Std		
SAFETY AND SECURITY				
Driver airbag	Std	Std		
assenger airbag	Opt	Std		
lectronic Stability Programme (ESP)				
ncludes:				
Anti-lock Braking System (ABS)				
Electronic Brakeforce Distribution (EBD) Hill Launch Assist (HLA)	Std	Std		
Adaptive Load Control	Stu	Stu		
Emergency Brake Warning				
Rollover Mitigation (ROM)				
Emergency Brake Assist (EBA)				
railer Sway Control (TSC) (activated when towbar fitted at Ford Dealer)	Opt	Opt		
entre high-mounted rear stop lamp	Std	Std		
emote power central double locking	Std	Std		
rive-away locking with crash unlocking	Std	Std		
erimeter anti-theft alarm	Std	Std		
lectrochromatic mirror	Opt	Std		
arking distance sensors – front and rear	Opt	Std		
ear-view camera with mirror display	Opt	Std		
NTERIOR				
eats				
tandard cloth seats	3	-		
port seats (partial leather)®	-	3		
river seat armrest	Std	Std		
	-	Std		
ray table front seat	Std	Std		
	Ju			
river and passenger seat with lumbar support	-	Std		
river and passenger seat with lumbar support river and passenger heated seat		Std Std		
river and passenger seat with lumbar support river and passenger heated seat river seat – 4-way manually adjustable with cushion tilt	-			
river and passenger seat with lumbar support river and passenger heated seat river seat – 4-way manually adjustable with cushion tilt assenger's seat – 2-way manually adjustable	- Std	Std		
river and passenger seat with lumbar support river and passenger heated seat river seat – 4-way manually adjustable with cushion tilt assenger's seat – 2-way manually adjustable ront 2-way head restraints	- Std Std Std	Std Std Std		
river and passenger seat with lumbar support river and passenger heated seat river seat – 4-way manually adjustable with cushion tilt assenger's seat – 2-way manually adjustable ont 2-way head restraints eatbelt – black	- Std Std	Std Std		
river and passenger seat with lumbar support river and passenger heated seat river seat – 4-way manually adjustable with cushion tilt assenger's seat – 2-way manually adjustable ont 2-way head restraints eatbelt – black ccupant Restraints	- Std Std Std Std	Std Std Std Std		
river and passenger seat with lumbar support river and passenger heated seat river seat – 4-way manually adjustable with cushion tilt assenger's seat – 2-way manually adjustable ont 2-way head restraints eatbelt – black ccupant Restraints ont 3-point seatbelts with pre-tensioners and load limiter	- Std Std Std Std	Std Std Std Std Std		
river and passenger seat with lumbar support river and passenger heated seat river seat – 4-way manually adjustable with cushion tilt assenger's seat – 2-way manually adjustable ont 2-way head restraints eatbelt – black ccupant Restraints ont 3-point seatbelts with pre-tensioners and load limiter eltminder – driver and passenger seats	- Std Std Std Std	Std Std Std Std		
river and passenger seat with lumbar support river and passenger heated seat river seat — 4-way manually adjustable with cushion tilt assenger's seat — 2-way manually adjustable ont 2-way head restraints eatbelt — black ccupant Restraints ont 3-point seatbelts with pre-tensioners and load limiter eltminder — driver and passenger seats lindows	- Std Std Std Std Std	Std Std Std Std Std Std		
river and passenger seat with lumbar support river and passenger heated seat river seat – 4-way manually adjustable with cushion tilt assenger's seat – 2-way manually adjustable ont 2-way head restraints eatabelt – black ccupant Restraints ont 3-point seatbelts with pre-tensioners and load limiter eltminder – driver and passenger seats indows over windows with driver's one-touch down	- Std Std Std Std Std Std Std Std	Std		
river and passenger seat with lumbar support river and passenger heated seat river seat — 4-way manually adjustable with cushion tilt assenger's seat — 2-way manually adjustable ont 2-way head restraints eatbelt — black ccupant Restraints ont 3-point seatbelts with pre-tensioners and load limiter eltminder — driver and passenger seats lindows over windows with driver's one-touch down ectric windshield defroster	- Std Std Std Std Std	Std Std Std Std Std Std		
ray table front seat river and passenger seat with lumbar support river and passenger heated seat river seat – 4-way manually adjustable with cushion tilt assenger's seat – 2-way manually adjustable ront 2-way head restraints eatbelt – black ccupant Restraints ront 3-point seatbelts with pre-tensioners and load limiter eltminder – driver and passenger seats //indows over windows with driver's one-touch down lectric windshield defroster riterior Floor	- Std Std Std Std Std Std Std Std	Std		

	VAN			
TRANSIT CUSTOM (VAN)	2.2 Ambiente LWB MP	AN 2.2 Sport SWB HP		
INTERIOR (CONT.)	2.2 Alliblette LWB MF	2.2 Sport 5 WB HF		
Interior Roof				
Driver and passenger sun visor	Std	-		
Driver and passenger sun visor with illuminated vanity mirror	-	Std		
Passenger folding grab handles	-	Std		
Sunglass holder (driver) and overhead console	-	Std		
Load Compartment Bulkhead with load-through hatch	Std	Std		
Complete rear trim board (included in load area protection kit)	Opt	Std		
Sealed easy-clean load floor (included in load area protection kit)	Opt	Std		
Load area protection kit (including 8 tie-down loops)	Opt	Std		
Stowage				
Bottle holder – twin 2-litre bottle capacity, facia-mounted	Std	Std		
Glovebox storage capacity with lid – A4 file	Std	-		
Locking glovebox Man paylete, front documents	-	Std		
Map pockets – front door storage Storage compartment – driver's side on facia top with lift-up lid	Std Std	Std Std		
Environmental Control	Stu	Siu		
Air conditioning – front, filter-air pollen purifier	Opt	Opt		
Heater – recirculation	Std	Std		
Gearshift				
Leather gearknob ^o	-	Std		
Moulded gearknob	Std	-		
Steering Wheel				
Steering wheel – 4-spoke, polyurethane	Std	-		
Steering wheel – 4-spoke, leather® (included with cruise control)	Opt	Std		
Dual note electric horn INSTRUMENTS AND CONTROLS	Std	Std		
Trip computer (distance to empty, instanteous and average fuel consumption, average speed, outside temperature)	Std	Std		
12V power point – located on instrument panel	Opt	Opt		
In-Car Entertainment (ICE)	Spt	- Spt		
Radio; 2 speakers; steering-wheel-mounted audio controls; USB connector; Aux input; Bluetooth®	Std	Std		
Cruise Control				
Cruise control	Opt	Std		
Steering-wheel-mounted controls	Opt	Std		
INTERIOR LIGHTING	S. I.			
Courtesy lights – header-mounted, front with theatre-dimming	Std -	- Std		
Courtesy lights – header-mounted, front with theatre-dimming + map lights Load space compartment lights – LED	Opt	Opt		
Battery saver – 30 minutes	Std	Std		
EXTERIOR				
Passenger's sliding side load door	Std	Std		
Dual side sliding load doors	Opt	Opt		
Unglazed hinged rear doors, 180° opening, positive stop at 90° and click-lock functionality	Std	Std		
Door handles and cargo door handles – black	Std	-		
Door handles and cargo door handles – body colour	-	Std		
Door mirrors – blind spot eliminator and integrated side indicator	Std	Std		
Door mirrors – power-adjustable, power folding – black Door mirrors – power-adjustable, power folding – body colour	Std -	- Std		
Bodyside mouldings – grey	Std	- -		
Bodyside mouldings – body colour	-	Std		
Front bumper – partial body colour	Std	-		
Front bumper – full body colour	-	Std		
Rear bumper – self colour	Std	-		
Rear bumper – full body colour	-	Std		
Front mudflaps	Std	Std		
Rear mudflaps Sport van styling kit – front lower hymner skirt with unique for lamp bazel, body-colour side skirts, rear hymner skirt.	Std	-		
Sport van styling kit – front lower bumper skirt with unique fog lamp bezel, body-colour side skirts, rear bumper skirt, exhaust trim, front and rear wheel-arch extensions	-	Std		
Halogen headlamps	Std	Std		
Manual headlamp levelling	Std	Std		
Daytime running lights	Std	Std		
Follow-me-home headlamps (courtesy delay, 30 second duration)	Std	Std		
Front fog lamps	Opt	Std		
Variable windshield wipers Trailer town attractments	Std	Std		
Trailer tow attachments Roof rack	Opt	Opt -		
Privacy glass	Opt Opt	- Opt		
	Ορι	Орг		

	VAN	
TRANSIT CUSTOM (VAN)	2.2 Ambiente LWB MP	2.2 Sport SWB HP
DIMENSIONS (MM) – EXTERIOR		
Overall length – A	5 339	4 972
Overall width with mirrors – B	2 272	2 272
Overall width with folded back mirrors	2 080	2 080
Overall width without mirrors – K	1986	1986
Overall height (height dimensions show the range from minimum to maximum of a fully laden vehicle to unladen vehicle) – C	1909 – 2022	1900 – 2020
Wheelbase – E	3 300	2 933
Front of vehicle to front wheel centre – D	1 011	1 011
Rear of vehicle to rear wheel centre – F	1028	1028
iide door entry width – G	1030	1030
iide load door entry height – L	1324	1324
Rear door/tailgate entry width – H	1404	1404
Rear door/tailgate entry height – J	1347	1347
Front track	1736	1736
Reartrack	1720	1720
Fround clearance at centre	227 – 273	231 – 277
Ground clearance at front axle	159 – 176	160 – 175
Fround clearance at rear axle	119 – 137	118 – 137
DIMENSIONS (MM) – INTERIOR		
Maximum load space length (with bulkhead) – N	2 922	2 555
Maximum load space length (with load-through bulkhead) – N	3 452	3 085
Maximum load space width – K	1775	1775
oad space between wheel arches – I	1390	1390
oad floor to roof – M	1406	1406
oading height (height dimensions show the range from minimum to maximum of a fully laden vehicle to unladen vehicle) – 0	457 – 589	450 – 583
oad space (with bulkhead) – P	6.83/6.23 (m³)	5.95/5.36 (m³)
DIMENSIONS – OTHER		
Gross vehicle mass (kg)	3 325	2900
Ground clearance (mm)	241 – 275	242 – 282
Gross combined mass (kg)	5125	4 600
Vading depth	600	600
Fuel tank (L)	80	80
Kerb weight (kg)	1820	1745
Gross payload (kg)	1505	1155
Towing mass (braked) (kg)	1800	1700
owing mass (unbraked) (kg)	750	750
FORD PROTECT		
Service Intervals	15 000km	15 000km
Roadside Assistance	3-yr/unlimited km	3-yr/unlimited km
Warranty (NVLW)	4-yr/120 000km	4-yr/120 000km
Corrosion Warranty	5-yr/unlimited km	5-yr/unlimited km
Service Plan	Opt	Opt



All Transit and Tourneo derivatives retailed on or after 01 November 2021 will not have a service plan included in the vehicle in line with the Competition Commission's Guidelines for the Automotive Aftermarket Industry. Service and maintenance plans can be purchased directly from the Finance and Insurance Manager at any Ford Authorised dealership.

	MT			AT		
TOURNEO CUSTOM (BUS)	2.2 Ambiente	2.2 Trend LWB	2.2 Limited	2.0 Trend LWB	2.0 Limited	
130111120 00010111 (2007	LWBLP	MP	SWB HP	MP	SWB HP	
ENGINE						
Туре	Duratorq TDCi 2.2	Duratorq TDCi 2.2	Duratorq TDCi 2.2	2.0L CR TC DSL	2.0L CR TC DSL	
Cylinders	4 in line	4 in line	4 in line	4	4	
Displacement (cm³)	2 198	2 198	2 198	1995	1995	
Power (kW @ rpm)	74 @ 3 500	92 @ 3 500	114 @ 3 500	96kW	136kW	
Torque (Nm @ rpm)	310 @ 1 300	350 @ 1450	385@1600	385Nm	415Nm	
Bore and stroke (mm)	86 x 94.6	86 x 94.6	86 x 94.6	84,0 /90,0	84,0 / 90,0	
Fuel injection	Common-rail direct	Common-rail direct	Common-rail direct	Common rail direct	Common rail direct	
<u> </u>	fuel injection	fuel injection	fuel injection	fuel injection	fuel injection	
Fuel requirement (All Diesel vehicles require low-sulphur grade diesel of 50ppm or lower)	Diesel	Diesel	Diesel	Diesel	Diesel	
Emission level	Euro Stage IV	Euro Stage IV	Euro Stage IV	Euro 6.2 Emissions	Euro 6.2 Emissions	
TRANSMISSION						
Type	6-speed manual	6-speed manual	6-speed manual	6-speed Auto	6-speed Auto	
PERFORMANCE						
Fuel economy – NEDC L/100km (combined cycle)*	6.5	6.5	6.5	6,7	6,7	
CO ₂ emission – combined (g/km)*	172	172	172	174	174	
Top speed km/h	157	157	157	165	180	
Adblue® Injector	-	-	-	Std	Std	
STEERING						
Type: rack-and-pinion steering with rack-mounted power assisted	Std	Std	Std	Std	Std	
Hydaulic Power-Assisted Steering (HPAS)	Std	Std	Std	Std	Std	
Turning circle (kerb-to-kerb) (m)	12.2	12.8	11.6	13	11,8	
Turning circle (wall-to-wall) (m)	12.8	13.4	12.8	13,5	12,3	
SUSPENSION						
Front suspension: independent MacPherson struts, variable-rate coil springs, stabiliser bar and gas-pressurised						
shock absorbers	Std	Std	Std	Std	Std	
Rear suspension: single leaf springs, gas-pressurised shock absorbers	Std	Std	Std	Std	Std	
Torque Vectoring Control (TVC)	Std	Std	Std	Std	Std	
BRAKES						
Front ventilated discs	288mm x 33mm	308mm x 33mm	288mm x 33mm	288mmx33mm	288mmx33mm	
Rear solid discs	288mm x 16mm	308mm x 16mm	288mm x 16mm	288mmx16mm	288mmx16mm	
WHEELS AND TYRES						
16" Steel – 215/65 R16	Std	-	-	-	-	
16" Alloy – 215/65 R16		Std	Std	-	-	
	Opt -	Stu -	- -	Std	Std	
17" Alloy - 215/60 R17C Tyre Pressure Monitoring System		Opt	Opt	Std	Std	
Spare wheel	Opt Std	Std	Std	Std	Std	
	Stu	Stu	Std	Stu	Sta	
SAFETY AND SECURITY						
Driver airbag	Std	Std	Std	Std	Std	
Passenger airbag	Std	Std	Std	Std	Std	
Curtain airbags	Std	Std	Std	Std	Std	
Side airbags	Std	Std	Std	Std	Std	
ISOFIX child seat – 3 attachments – centre (second and third row) and driver's side (second row) seat	Std	Std	Std	Std	Std	
Electronic Stability Programme (ESP) – Includes: - Anti-lock Braking System (ABS)						
- Electronic Brakeforce Distribution (EBD)						
				C. I	Std	
- Hill Launch Assist (HLA)	Std	Std	Std	Std	Jiu	
- Hill Launch Assist (HLA) - Adaptive Load Control - Emergency Brake Warning	Std	Std	Std	Sta	Stu	
- Hill Launch Assist (HLA) - Adaptive Load Control - Emergency Brake Warning - Rollover Mitigation (ROM)	Std	Std	Std	Sta	Stu	
- Hill Launch Assist (HLA) - Adaptive Load Control - Emergency Brake Warning - Rollover Mitigation (ROM) - Emergency Brake Assist (EBA)						
- Hill Launch Assist (HLA) - Adaptive Load Control - Emergency Brake Warning - Rollover Mitigation (ROM) - Emergency Brake Assist (EBA) Trailer Sway Control (TSC) (activated when towbar fitted at Ford Dealer)	Opt	Opt	Std	Opt	Opt	
- Hill Launch Assist (HLA) - Adaptive Load Control - Emergency Brake Warning - Rollover Mitigation (ROM) - Emergency Brake Assist (EBA) Trailer Sway Control (TSC) (activated when towbar fitted at Ford Dealer) Centre high-mounted rear stop lamp	Opt Std	Opt Std	Std Std	Opt Std	Opt Std	
- Hill Launch Assist (HLA) - Adaptive Load Control - Emergency Brake Warning - Rollover Mitigation (ROM) - Emergency Brake Assist (EBA) Trailer Sway Control (TSC) (activated when towbar fitted at Ford Dealer) Centre high-mounted rear stop lamp Remote power central double locking	Opt	Opt	Std	Opt Std Std	Opt Std Std	
- Hill Launch Assist (HLA) - Adaptive Load Control - Emergency Brake Warning - Rollover Mitigation (ROM) - Emergency Brake Assist (EBA) Trailer Sway Control (TSC) (activated when towbar fitted at Ford Dealer) Centre high-mounted rear stop lamp Remote power central double locking Key-release Boot open	Opt Std Std	Opt Std Std	Std Std Std	Opt Std Std Std	Opt Std Std Std	
- Hill Launch Assist (HLA) - Adaptive Load Control - Emergency Brake Warning - Rollover Mitigation (ROM) - Emergency Brake Assist (EBA) Trailer Sway Control (TSC) (activated when towbar fitted at Ford Dealer) Centre high-mounted rear stop lamp Remote power central double locking Key-release Boot open Perimeter anti-theft alarm	Opt Std Std - Std	Opt Std Std - Std	Std Std Std - Std	Opt Std Std Std Std	Opt Std Std Std	
- Hill Launch Assist (HLA) - Adaptive Load Control - Emergency Brake Warning - Rollover Mitigation (ROM) - Emergency Brake Assist (EBA) Trailer Sway Control (TSC) (activated when towbar fitted at Ford Dealer) Centre high-mounted rear stop lamp Remote power central double locking Key-release Boot open Perimeter anti-theft alarm Drive-away locking with crash unlocking	Opt Std Std - Std Opt	Opt Std Std - Std Opt	Std Std Std - Std Opt	Opt Std Std Std Std Std Opt	Opt Std Std Std Std Std Opt	
- Hill Launch Assist (HLA) - Adaptive Load Control - Emergency Brake Warning - Rollover Mitigation (ROM) - Emergency Brake Assist (EBA) Trailer Sway Control (TSC) (activated when towbar fitted at Ford Dealer) Centre high-mounted rear stop lamp Remote power central double locking Key-release Boot open Perimeter anti-theft alarm Drive-away locking with crash unlocking Key-release bonnet	Opt Std Std - Std Opt Std	Opt Std Std - Std Opt Std	Std Std Std - Std Opt Std	Opt Std Std Std Std Opt Std	Opt Std Std Std Std Opt Std	
- Hill Launch Assist (HLA) - Adaptive Load Control - Emergency Brake Warning - Rollover Mitigation (ROM) - Emergency Brake Assist (EBA) Trailer Sway Control (TSC) (activated when towbar fitted at Ford Dealer) Centre high-mounted rear stop lamp Remote power central double locking Key-release Boot open Perimeter anti-theft alarm Drive-away locking with crash unlocking Key-release bonnet Parking distance sensors – front and rear	Opt Std Std - Std Opt	Opt Std Std - Std Opt Std Opt Std Std	Std Std Std - Std Opt Std Std	Opt Std Std Std Std Std Opt	Opt Std Std Std Std Opt Std Opt	
- Hill Launch Assist (HLA) - Adaptive Load Control - Emergency Brake Warning - Rollover Mitigation (ROM) - Emergency Brake Assist (EBA) Trailer Sway Control (TSC) (activated when towbar fitted at Ford Dealer) Centre high-mounted rear stop lamp Remote power central double locking Key-release Boot open Perimeter anti-theft alarm Drive-away locking with crash unlocking Key-release bonnet	Opt Std Std - Std Opt Std Opt Std Std	Opt Std Std - Std Opt Std	Std Std Std - Std Opt Std	Opt Std Std Std Std Opt Std Opt	Opt Std Std Std Std Opt Std	

^{*}Fuel economy and emission figures obtained from controlled tests on a combined cycle. Note that the actual fuel consumption and emission will depend on many factors including your driving habits, prevailing conditions and your vehicles equipment, condition and use.

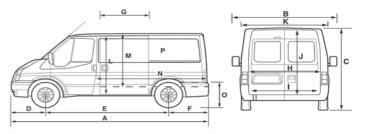
	мт			AT		
TOURNEO CUSTOM (BUS)	2.2 Ambiente LWB LP	2.2 Trend LWB MP	2.2 Limited SWB HP	2.0 Trend LWB MP	2.0 Limited SWB HP	
INTERIOR					'	
Seats						
Standard front and rear cloth seats	Std	Std	-	Std	Std	
Leather " – front and rear seats Driver seat armrest	- Std	Std	Std Std	Std	Std	
Passenger seat armrest	-	Std	Std	Std	Std	
Driver seat with lumbar support Passenger seat with lumbar support	Std -	Std -	Std Std	Std -	Std Std	
Driver and passenger heated seat	Std	Std	Std	Std	Std	
Driver seat – 4-way manually adjustable with cushion tilt	Std	Std	-	Std	-	
Driver seat – 10-way adjustable Passengers seat – 4-way manually adjustable with cushion tilt	- Std	- Std	Std Std	- Std	Std Std	
Front 2-way head restraints	Std	Std	Std	Std	Std	
Rear seats – second row, triple wide seats (2+1), foldable and detachable Rear seats – second row, single seats (3), foldable and detachable	Std -	Std -	Std -	- Std	- Std	
Rear seats – second row, single seats (3), roldable and detachable Rear seats – third row, triple wide seats (2+1), foldable and detachable	Std	Std	Std	Std	-	
Rear seats – Third row, single seats (3), foldable and detachable	-	-	-	-	Std	
Rear seat recline with second row armrests Rear Center Table - Second Row	-	Std -	Std -	Std Std	Std Std	
Rear Center Table - Third Row	-	-	-	-	Std	
Seatbelt - black	Std	Std	Std	Std	Std	
Occupant Restraints Front and rear 3-point seatbelts with pre-tensioners and load limiter	Std	Std	Std	-	-	
Beltminder – driver and passenger seats	Std	Std	Std	Std	Std	
Windows			-::		-: :	
Power Front Window - 1 Touch Up/Down - Driver only Power Front Window - 1 Touch Up/Down - Passenger	Std -	Std -	Std	Std Std	Std Std	
Electric windshield defroster	Opt	Std	Std	Std	Std	
Interior Floor						
Complete floor cover – rubber-insulated, easy-clean	Std	-	-	-	-	
Complete floor cover – carpet Interior Roof	-	Std	Std	Std	Std	
Driver and passenger sun visor with illuminated vanity mirror	Std	Std	Std	Std	Std	
Front driver and passenger folding grab handles	Std	Std	Std	-	-	
Front passenger folding grab handle	-	-	-	Std	Std	
Overhead console Driver sunglass holder	Std Std	Std Std	Std Std	Std Std	Std Std	
Rear coat hooks	Std	Std	Std	Std	Std	
Window blinds – rear sides	-	-	Std	-	Std	
Stowage	C. I.	C. I	51.1	51.1	C) I	
Storage compartment – driver's side on facia top with lift-up lid Bottle holder – twin 2-litre bottle capacity, facia-mounted	Std Std	Std Std	Std Std	Std Std	Std Std	
Load compartment – x2 tie-down loops	-	-	Std	-	-	
Load compartment – x4 tie-down loops	Std	Std	-	Std	Std	
Glovebox Locking glovebox	Std -	- Std	- Std	- Std	- Std	
Environmental Control	-	3tu	Siu	Siu	Stu	
Manual air conditioning – front, filter-air pollen purifier	Opt	Opt	Std	Opt	Std	
Rear seat climate control	Opt	Opt	Std	Opt	Std	
Gearshift Leather gearknob®	-	Std	Std	Std	Std	
Moulded gearknob	Std	-	-	-	-	
Steering Wheel						
Steering wheel – 4-spoke, leather ^o Dual note electric horn	Std Std	Std Std	Std Std	Std Std	Std Std	
INSTRUMENTS AND CONTROLS	Stu	Stu	Stu	Stu	Stu	
Trip computer (distance to empty, instanteous and average fuel consumption, average speed, outside	Std	Std	Std	Std	Std	
temperature)						
12V power point – front 12V power point – rear	Opt Std	Opt Std	Opt Std	Std Std	Std Std	
Power point socket – 12V Driver Storage	-	- Jtu	-	Std	Std	
Power point socket - 230V	-	-	-	Opt	Opt	
In-Car Entertainment (ICE)	Ctd	Ctd	Ct-1			
Radio; 6 speakers; steering-wheel-mounted audio controls; USB connector; Aux input; Bluetooth® SYNC®3 with; 10 radio speakers; 8' touch screen; steering wheel mounted audio controls; 8 USB connectors; DAB	Std -	Std -	Std -	- Opt	- Std	
SYNC 3 Lite; 10 radio speakers; 4' screen; steering wheel mounted audio controls; 8 USB connectors	-	-	-	Std	-	
Cruise Control						
Cruise control Adoptive Cruise Control with Lane Keeping Aid Lane Departure Warning and Collision Mitigation	Std	Std	Std -	Std	Std	
Adaptive Cruise Control with Lane Keeping Aid, Lane Departure Warning and Collision Mitigation Blind Spot Detection (BLIS) with Cross Traffic Alert and Trailer Coverage	-	-	-	Opt Opt	Opt Opt	
Adjustable speed limiter device (ASLD)	Std	Std	Std	Std	Std	
Steering-wheel-mounted controls	Std	Std	Std	Std	Std	
INTERIOR LIGHTING						
Courtesy lights – header-mounted, front with theatre-dimming + map lights Rear seats courtesy lights with theatre-dimming + map lights	Std Std	Std Std	Std Std	Std Std	Std Std	
Load space compartment lights	Std	Std	Std	Std	Std	
Battery saver – 30 minutes	Std	Std	Std	Std	Std	
Standard rear-view mirror	Std	Std	Std	Std	Std	
					1	
Rear-view camera (appears in rear-view mirror)	-	Opt	Std			
	- Std	Opt Std	Std	Std	Std	

		MT		A	T .
TOURNEO CUSTOM (BUS)	2.2 Ambiente LWB LP	2.2 Trend LWB MP	2.2 Limited SWB HP	2.0 Trend LWB MP	2.0 Limited SWB HP
EXTERIOR (CONT.)					
Running Boards Full Length*	-	-	-	Opt	Opt
Doors – rear tailgate with wash/wipe	Std	Std	Std	Std	Std
Door mirrors – blind spot eliminator and integrated side indicator	Std	Std	Std	Std	Std
Door mirrors – power-adjustable, power folding – black	Std	-	-	-	-
Door mirrors – power-adjustable, power folding – body colour	-	Std	Std	Std	Std
Bodyside mouldings – grey	Std	Std	-	Std	-
Bodyside mouldings – body colour	-	-	Std	-	Std
Front bumper – body colour	Std	Std	Std	Std	Std
Front mudflaps	Std	Std	Std	Std	Std
Rear mudflaps	Opt	Std	Std	Std	Std
Halogen headlamps	Std	Std	Std	Std	Std
High Intensity Discharge (HID) Lamps with static bending and LED Day Time Running Lights	-	-	-	Opt	Opt
Auto headlamp control off	-	Opt	Std Std	Opt Std	Opt Std
Power windows with driver's one-touch down functionality	Std	Std			
Liftgate handle, door handles – body colour	Std	Std	Std	Std	Std
Windows – second row, passenger's side and driver's side flip open Windows – third row, passenger's side and driver's side fixed	Std	Std	Std	Std	Std
Windows – third row, passenger's side and driver's side fixed Manual headlamp levelling	Std Std	Std Std	Std Std	Std Std	Std Std
Daytime running lights	Std	Sta	Std	Std	Std
Follow-me-home headlamps (courtesy delay, 30 seconds duration)	Std	Std	Std	Std	Std
Front fog lamps	Std	Std	Std	Stu -	Stu -
Front rog lamps Front fog lights with adaptive cornering	Sta -	-	Sta -	Std	Std
Variable windshield wipers	Std	Std	Std	Std	Std
Trailer tow attachments	Opt	Opt	Std	Opt	Opt
Roof rack*	Opt	Opt	Std	Opt	Opt
Privacy glass	Opt	Std	Std	Std	Std
DIMENSIONS (MM) – EXTERIOR	Орг	Std	Std	Stu	Stu
Overall length – A	5 339	5 339	4 972	5 340	4 973
Overall width with mirrors – B	2 272	2 272	2 272	2 272	2 272
Overall width with folded back mirrors	2 080	2 080	2 080	2 080	2 080
Overall width without mirrors – K	1986	1986	1986	1986	1986
Overall height (height dimensions show the range from minimum to maximum of a fully laden vehicle to	1909 – 2022	1909 – 2022	1900 – 2020	1954-1977	1995-1997
unladen vehicle) – C Wheelbase – E	3300	3 300	2 933	3 300	2 933
Front of vehicle to front wheel centre – D	1 011	1 011	1011	1 011	1 011
Rear of vehicle to rear wheel centre – F	1028	1028	1028	1028	1028
Side door entry width – G	1030	1 030	1030	930	930
Side load door entry height – L	1292	1 292	1292	1292	1292
Rear tailgate entry width – H	1225	1 225	1225	1225	1225
Rear tailgate entry height – J	1 297	1297	1297	1 297	1 297
Front track	1736	1736	1736	1736	1736
Rear track	1720	1720	1720	1720	1720
Ground clearance at centre	227 – 273	227 – 273	231 – 277	227 - 273	231-277
Ground clearance at front axle	159 – 176	159 – 176	160 – 175	159 - 176	160 - 175
Ground clearance at rear axle	119 – 137	119 – 137	118 – 137	119 - 137	118 - 137
DIMENSIONS (MM) – INTERIOR	1200	1200	1200	1251	1251
Luggage space between wheel arches – I	1390	1390	1390	1351	1351
Load floor to roof – M	1406	1406	1406	1294	1294
Loading height (height dimensions show the range from minimum to maximum of a fully laden vehicle to unladen vehicle) – O	457 – 589	457 – 589	450 – 583	457-589	450-583
DIMENSIONS – OTHER					
Gross vehicle mass (kg)	3 000	3 000	3 000	3 240	3240
Ground clearance	238	238	245	238	245
Wading depth	600	600	600	600	600
Gross combined mass (kg)	4 400	4 600	4600	4 240	4 240
Fuel tank capacity (L	80	80	80	80	80
Kerb weight (kg)	2 085	2 085	2 061	2 408	2 420
Gross payload (kg)	915	915	939	786	820
Towing mass (braked) (kg)	1400	1600	1600	1000	950
Towing mass (unbraked) (kg)	750	750	750	750	750
FORD PROTECT					
Service Intervals	15 000km	15 000km	15 000km	15 000km	15 000km
Roadside Assistance	3-yr/unlimited km	3-yr/unlimited km	3-yr/unlimited km	3-yr/unlimited km	3-yr/unlimited km
Warranty (NVLW)	4-yr/120 000km	4-yr/120 000km	4-yr/120 000km	4-yr/120 000km	4-yr/120 000km
Wallanty (WVLW)					
Corrosion Warranty	5-yr/unlimited km	5-yr/unlimited km	5-yr/unlimited km	5-yr/unlimited km	5-yr/unlimited km

All Transit and Tourneo derivatives retailed on or after 01 November 2021 will not have a service plan included in the vehicle in line with the Competition Commission's Guidelines for the Automotive Aftermarket Industry. Service and maintenance plans can be purchased directly from the Finance and Insurance Manager at any Ford Authorised dealership.

Ford reserves the right, subject to all applicable laws, to discontinue or change features and other specification either temporarily or permanently without incurring any liability to any prospective purchaser or purchasers.

*Roof Rack and extended running boards are included in as one option pack for automatic models. Consult the vehicle handbook, www.ford.co.za or your nearest Ford Dealer for more information regarding Ford PROTECT plans and products. E and OE. Printed October 2021.



TRANSIT VAN	VAN			
TRANSIT VAN	2.2 TDCi (MWB)	2.2L TDCi (ELWB)		
ENGINE				
Туре	2.2 Duratorq TDCi	2.2 Duratorq TDCi		
Cylinders	Inline 4-cylinders	Inline 4-cylinders		
Displacement (cm³)	2 198	2198		
Power (kW)	92	114		
Torque (Nm)	350	385		
Fuel requirement Discal particulate filter	Diesel Std	Diesel Std		
Diesel particulate filter TRANSMISSION	Sta	Sta		
Type	6-speed manual	6-speed manual		
Final drive	4.71	4.10		
WHEELS AND TYRES				
235/65 R16 – Steel wheel	Std	-		
195/75 R16 – Steel wheel – (Dual rear wheel)	-	Std		
Styled wheel covers	Std	Std		
Spare wheel – Steel wheel	Std	Std		
STEERING				
Type: rack and pinion with rack-mounted power-assisted	Std	Std		
Turning circle (kerb-to-kerb) (m)	11.9	13.3		
PERFOMANCE AND ECONOMY				
Fuel economy – combined cycle (NEDC L/100km)**	7.6	9.3		
CO ₂ emission – (combined [g/km])**	201	244		
SUSPENSION				
Front: Independent MacPherson struts, variable-rate coil springs, stabiliser bar and gas pressurised shock absorbers	Std	Std		
Rear suspension: single leaf springs, gas pressurised shock absorbers	Std	Std		
BRAKES	Sta	3.0		
Front ventilated discs	Std	Std		
Rear solid discs	Std	Std		
Emergency brake warning	Std	Std		
Anti-lock Bracking System (ABS) with Electronic Brakeforce Distribution (EBD)	Std	Std		
Emergency Brake Assist (EBA)	Std	Std		
SAFETY AND SECURITY				
Driver airbag	Std	Std		
Electronic Stability Programme (ESP)	Std	Std		
Hill Launch Assist (HLA)	Std	Std		
Traction control	Std	Std		
Rollover Mitigation (ROM)	Std	Std		
Centre high-mounted rear stop lamp	Std	Std		
Power door deadlocks – shielded	Std	Std		
Door entry remote – multi-channel – (rechargeable – 1 key fob and 1 plain key) Rear doors mounted with lock/unlock switch	Std Std	Std Std		
Drive-away locking with crash unlocking	Std	Std		
Door auto-relocking enabled – (45 seconds conditional)	Std	Std		
Two-stage unlocking with configurable unlocking config	Std	Std		
Perimeter anti-theft alarm	Std	Std		
COMFORT AND CONVENIENCE				
Radio with single AM/FM antenna, 2 front speakers, 2 tweeters	Std	Std		
USB port, Bluetooth [®] and Voice Control	Std	Std		
Steering-wheel-mounted audio controls	Std	Std		
Auxiliary input	Std	Std		
Manual Aircon	Opt	Opt		
EXTERIOR				
180° opening rear doors	Std	-		
270° opening rear doors (including magnetic door retentioners)	-	Std		
Headlamps – projector-style halogen reflector lights (quad-beam)	Std	Std		
Manual headlamp levelling	Std	Std		
Follow-me-home lighting	Std	Std		
INTERIOR AND LOAD CRACE				
INTERIOR AND LOAD SPACE				
2 x 12V power points	Std	Std		
2 x 12V power points Standard cloth seats	Std	Std		
2 x 12V power points Standard cloth seats Front driver 3-point seatbelt with pre-tensioners	Std Std	Std Std		
2 x 12V power points Standard cloth seats Front driver 3-point seatbelt with pre-tensioners Front passenger 3-point seatbelts with load limiter	Std Std Std	Std Std Std		
2 x 12V power points Standard cloth seats Front driver 3-point seatbelt with pre-tensioners Front passenger 3-point seatbelts with load limiter Front power windows with driver one-touch up/down functionality	Std Std Std Std Std	Std Std Std Std		
2 x 12V power points Standard cloth seats Front driver 3-point seatbelt with pre-tensioners Front passenger 3-point seatbelts with load limiter	Std Std Std	Std Std Std		

^{**}The declared fuel consumption and CO2 emissions figures were achieved during technical laboratory testing in accordance with the legislated technical specifications (SANS 20101: 2006/ECE R101: 2005 as last amended) and validated and approved by the UK Vehicle Certification Authority (VCA). Fuel consumption and CO2 emissions figures are used to compare different vehicle types under uniform conditions, and are not necessarily indicative of real-life driving conditions. Note that the actual fuel consumption and emissions levels will depend on many factors and are directly affected by the length of the journey; number of passengers and the amount of luggage carried; individual driving style; road conditions; weather conditions; vehicle age, mileage, condition and standard of maintenance; use of vehicle features such as air conditioning; and any modifications to the vehicle. Your fuel economy will vary based on these and other factors and, for these reasons, many drivers may not achieve the EU fuel economy figures in day-to-day driving, although the vehicle is technically capable of doing so.

TRANSIT VAN	VAN	
	2.2LTDCi (MWB)	2.2L TDCi (ELWB)
DIMENSIONS – EXTERIOR		
Overall length (mm)	5 530	6704
Overall width – with mirrors (mm)	2 474	2 474
Wheel base (mm)	3300	3 750
Sliding door width (mm)	1300	1300
Sliding door aperture height (mm)	1700	1600
Rear door width (mm)	1565	1565
Rear door aperture height (mm)	1748	1887
Front track (mm)	1732	1740
Rear track (SRW) (mm)	1743	-
Rear track (DRW) (mm)	-	1670
DIMENSIONS - INTERIOR		
Max load length @ floor (no Bulkhead) (mm)	3200	4 373
Max load length @ floor (with Bulkhead) (mm)	3 044	4 217
Max load length @ 1.2m high (with Bulkhead) (mm)	2 900	4 073
Max load width (mm)	1784	1784
Load space between wheel arches (mm)	1390	1154
Load floor to roof (mm)	1886	2 025
Loadspace (max load) (m³)	10	15.1
Loadspace (SAE method) (m³)	9.1	13.5
Loadspace (VDA method) (m³)	9.3	14.1
DIMENSIONS - OTHER		
Gross Vehicle Mass (GVM) (kg)	3 300	4700
Gross Combined Mass (GCM) (kg)	5 325	7000
Fuel tank capacity (L)	80	80
Kerb weight (kg)	1900	2 355
Gross payload (kg)	1 325	2 270
Towing mass (braked) (kg)	2800	3 500
Towing mass (unbraked) (kg)	750	750
FORD PROTECT		
Service Intervals	15 000km	15 000km
Service Plan	Opt	Opt
Roadside Assistance	3-yr/unlimited km	3-yr/unlimited km
Comprehensive Warranty	4-yr/120 000km	4-yr/120 000km
Corrosion Warranty	5-yr/unlimited km	5-yr/unlimited km
OPTIONS AVAILABLE AT EXTRA COST		
Trailer tow attachments (including trailer sway control and trailer brake controller)	Opt	Opt
Comfort Pack (front manual airconditioner and passenger airbag)	Opt	Opt
Rear-view camera with front and rear parking distance sensors	Opt	Opt

All Transit and Tourneo derivatives retailed on or after 01 November 2021 will not have a service plan included in the vehicle in line with the Competition Commission's Guidelines for the Automotive Aftermarket Industry. Service and maintenance plans can be purchased directly from the Finance and Insurance Manager at any Ford Authorised dealership.

		CHASSIS CAB
TRANSIT CHASSIS CAB	2.2LTDCi (MWB)	2.2L TDCi (ELWB)
ENGINE		
Type	2.2 Duratorg TDCi	2.2 Duratorg TDCi
Cylinders	Inline 4-cylinders	Inline 4-cylinders
Displacement (cm³)	2 198	2198
Power (kW)	92	114
Torque (Nm)	350	385
Fuel requirement	Diesel	Diesel
Diesel particulate filter	Std	Std
TRANSMISSION		
Туре	6-speed manual	6-speed manual
Final drive	4.71	4.10
WHEELS AND TYRES	511	
235/65 R16C – Steel wheel	Std -	-
195/75 R16C – Steel wheel – dual rear wheel Styled wheel covers	-	Std Std
Spare wheel – Steel wheel	- Std	Std
STEERING	Stu	Siu
Type: rack and pinion with rack-mounted power-assisted	Std	Std
Turning circle (kerb-to-kerb) (m)	11.9	13.3
PERFORMANCE		
Fuel economy – combined cycle (NEDC L/100km)**	7.6	9.3
CO ₂ emission – (combined [g/km])**	201	244
SUSPENSION		
Front: Independent MacPherson struts, variable-rate coil springs, stabiliser bar and gas	Std	Std
pressurised shock absorbers		
Rear suspension: single leaf springs, gas pressurised shock absorbers	Std	Std
BRAKES		
Front ventilated discs	Std	Std
Rear solid discs	Std	Std
Emergency brake warning Anti-leaf Draking System with Electronic Proleoforce Dictribution	Std Std	Std
Anti-lock Braking System with Electronic Brakeforce Distribution Emergency Brake Assist (EBA)	Std	Std Std
SAFETY AND SECURITY	Stu	Siu
Driver airbag	Std	Std
Electronic Stability Programme (ESP)	Std	Std
Hill Launch Assist (HLA)	Std	Std
Traction control Traction control	Std	Std
Rollover Mitigation (ROM)	Std	Std
Power door deadlocks – shielded	Std	Std
Door entry remote – multi-channel – (rechargeable – 1 key fob and plain key)	Std	Std
Drive-away locking with crash unlocking	Std	Std
Door auto-relocking enabled – 45 seconds conditional	Std	Std
Perimeter anti-theft alarm	Std	Std
COMFORT AND CONVENIENCE		
Radio with single AM/FM antenna, 2 front speakers, 2 tweeters	Std	Std
USB port, Bluetooth [®] and Voice Control	Std	Std
Steering-wheel-mounted audio controls	Std	Std
Auxiliary input	Std	Std
Manual Aircon	Opt	Opt
INTERIOR 2 x 12V power points	Std	Std
Partial floor cover – rubber insulated easy-clean (or similar)	Std	Std Std
EXTERIOR	Siu	Stu
Side marker lamps	Std	Std
Door handles – self colour	Std	Std
Front bumper – partial body colour	Std	Std
Rear bumper underrun bar	Std	Std
Grille – self colour	Std	Std
Rear mudflaps	Std	Std
Wipers – front, variable/intermittent with electric wash	Std	Std
Roof mounted light	-	Std
		e. I
Headlamps – projector-style halogen reflector lights (quad-beam)	Std	Std
Headlamps – projector-style halogen reflector lights (quad-beam) Manual headlamp levelling	Std Std	Std Std

^{**}The declared fuel consumption and CO₂ emissions figures were achieved during technical laboratory testing in accordance with the legislated technical specifications (SANS 20101: 2006/ECE R101: 2005 as last amended) and validated and approved by the UK Vehicle Certification Authority (VCA). Fuel consumption and CO₂ emissions figures are used to compare different vehicle types under uniform conditions, and are not necessarily indicative of real-life driving conditions. Note that the actual fuel consumption and emissions levels will depend on many factors and are directly affected by the length of the journey; number of passengers and the amount of luggage carried; individual driving style; road conditions; weather conditions; vehicle age, mileage, condition and standard of maintenance; use of vehicle features such as air conditioning, and any modifications to the vehicle. Your fuel economy will vary based on these and other factors and, for these reasons, many drivers may not achieve the EU fuel economy figures in day-to-day driving, although the vehicle is technically capable of doing so.

TRANSIT CHASSIS CAB	CHASSIS	CHASSIS CAB	
	2.2L TDCi (MWB)	2.2LTDCi (ELWB)	
DIMENSIONS (MM) – EXTERIOR			
Overall length (with float) (mm)	5 767	6 797	
Overall width (without float) DRW with mirrors (mm)	2 474	2 474	
Wheelbase (mm)	3 5 0 4	3 954	
Front track (mm)	1732	1740	
Rear track (SRW) (mm)	1743	-	
Rear track (DRW) (mm)	-	1 670	
DIMENSIONS - OTHER			
Gross Vehicle Mass (GVM) (kg)	3 300	4700	
Gross Combined Mass (GCM) (kg)	5 000	7 000	
Fuel tank capacity (L)	80	80	
Kerb weight (kg)	1628	1934	
Gross payload without float (kg)	1597	2 691	
Towing mass (braked) (kg)	2800	3 500	
Towing mass (unbraked) (kg)	750	750	
FORD PROTECT			
Service Intervals	15 000km	15 000km	
Service Plan	Opt	Opt	
Roadside Assistance	3-yr/unlimited km	3-yr/unlimited km	
Warranty (NVLW)	4-yr/120 000km	4-yr/120 000km	
Corrosion Warranty	5-yr/unlimited km	5-yr/unlimited km	
OPTIONS AVAILABLE AT EXTRA COST			
Standard aluminium wide float	Opt	Opt	
Comfort Pack (front manual airconditioner and passenger airbag)	Opt	Opt	

All Transit and Tourneo derivatives retailed on or after 01 November 2021 will not have a service plan included in the vehicle in line with the Competition Commission's Guidelines for the Automotive Aftermarket Industry. Service and maintenance plans can be purchased directly from the Finance and Insurance Manager at any Ford Authorised dealership.

Ford may, subject to all applicable laws, discontinue or change features and other specifications either temporarily or permanently, which changes will be communicated to the Ford Dealer Network. Consult the vehicle handbook, www.ford.co.za or your nearest Ford Dealer for more information regarding Ford PROTECT plans and products. E and OE. Printed October 2021.